

DAISY-7X1-W

~50° wide beam

TECHNICAL SPECIFICATIONS:

Dimensions 279.5 x 39.6 mm Height 20.3 mm Fastening pin, screw, clips **ROHS** compliant yes 🕕



MATERIAL SPECIFICATIONS:

Component	Туре	Material	Colour	Finish
C16871_DAISY-7X1-W	Linear lens	PMMA	clear	
C16872_DAISY-7X1-SHD	Shade	PC	black	gloss
C16876_DAISY-7X1-SHD-WHT	Shade	PC	white	gloss
C17051_DAISY-7X1-SHD-MATT	Shade	PC	black	matt
C17225_DAISY-7X1-SHD-WHT-MATT	Shade	PC	white	matt
C17533_DAISY-7X1-SHD-MET-MATT	Shade	PC	metal	matt
C18167 DAISY-7X1-SHD-MET	Shade	PC	metal	gloss

ORDERING INFORMATION:

Quantities for one set:

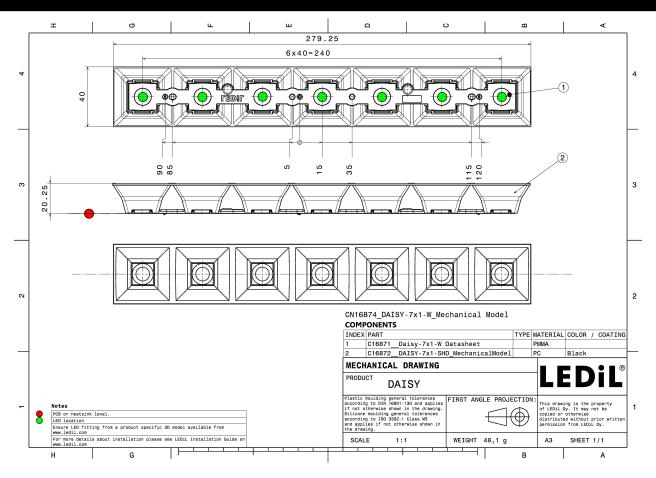
Linear lens Shade 1



PRODUCT DATASHEET DAISY-7X1-W

Component		Qty in box	MOQ	MPQ	Box weight (kg)
C16871_DAISY-7X1-W » Box size: 400 x 300 x 300 mm	Linear lens	312	192	24	6.3
C18167_DAISY-7X1-SHD-MET » Box size: 595 x 360 x 230 mm	Shade	156	192	24	7.0
C17051_DAISY-7X1-SHD-MATT » Box size: 595 x 360 x 230 mm	Shade	156	192	24	6.7
C17225_DAISY-7X1-SHD-WHT-MATT » Box size: 595 x 360 x 230 mm	Shade	156	192	24	6.8
C16872_DAISY-7X1-SHD » Box size: 595 x 360 x 230 mm	Shade	156	192	24	6.4
C17533_DAISY-7X1-SHD-MET-MATT » Box size: 595 x 360 x 230 mm	Shade	156	192	24	6.5
C16876_DAISY-7X1-SHD-WHT » Box size: 595 x 360 x 230 mm	Shade	156	192	24	6.8





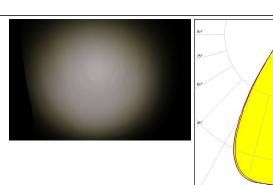
See also our general installation guide: www.ledil.com/installation_guide

AUDAX ELECTRONICS

LED LIGHT ENGINE DAISY 28 LEDs 277.5mm x 20mm

FWHM / FWTM 63.0° / 78.0°
Efficiency 93 %
Peak intensity 1 cd/lm
LEDs/each optic 4
Light colour White
Required components:

C17533_DAISY-7X1-SHD-MET-MATT




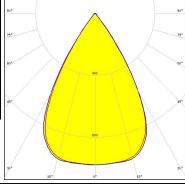
AUDAX III

LED LIGHT ENGINE DAISY 28 LEDs 277.5mm x 20mm

FWHM / FWTM 63.0° / 78.0°
Efficiency 94 %
Peak intensity 1 cd/lm
LEDs/each optic 4
Light colour White
Required components:

C18167_DAISY-7X1-SHD-MET





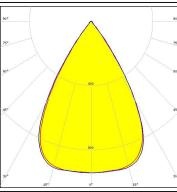
AUDAX III

LED LIGHT ENGINE DAISY 28 LEDs 277.5mm x 20mm

FWHM / FWTM 64.0° / 78.0°
Efficiency 94 %
Peak intensity 0.9 cd/lm
LEDs/each optic 4
Light colour White
Required components:

C17225_DAISY-7X1-SHD-WHT-MATT





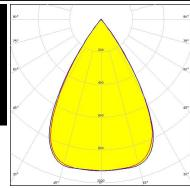
AUDAX IIII

LED LIGHT ENGINE DAISY 28 LEDs 277.5mm x 20mm

FWHM / FWTM 63.0° / 77.0°
Efficiency 88 %
Peak intensity 0.9 cd/lm
LEDs/each optic 4
Light colour White
Required components:

C17051_DAISY-7X1-SHD-MATT





4/20

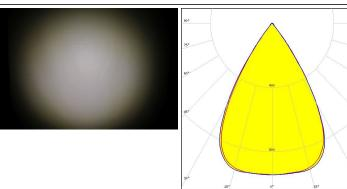


AUDAX ELECTRONICS

LED LIGHT ENGINE DAISY 28 LEDs 277.5mm x 20mm

FWHM / FWTM 64.0° / 78.0°
Efficiency 94 %
Peak intensity 0.9 cd/lm
LEDs/each optic 4
Light colour White
Required components:

C16876_DAISY-7X1-SHD-WHT

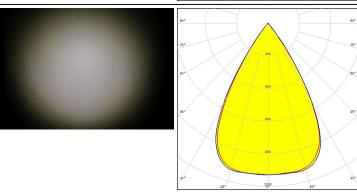


AUDAX III

LED LIGHT ENGINE DAISY 28 LEDs 277.5mm x 20mm

FWHM / FWTM 63.0° / 77.0°
Efficiency 88 %
Peak intensity 0.9 cd/lm
LEDs/each optic 4
Light colour White
Required components:

C16872_DAISY-7X1-SHD

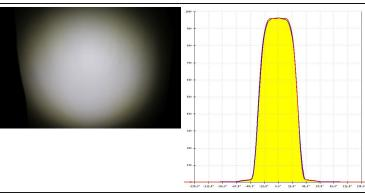


DESCRIPTION LUMILEDS

LED LUXEON 2835 Line
FWHM / FWTM 63.0° / 78.0°
Efficiency 93 %
Peak intensity 1 cd/lm
LEDs/each optic 4

Light colour White Required components:

C17533_DAISY-7X1-SHD-MET-MATT



DESCRIPTION LUMILEDS

LED LUXEON 2835 Line FWHM / FWTM 63.0° / 78.0°

FWHM / FWTM 63.0° / 78.

Efficiency 94 %

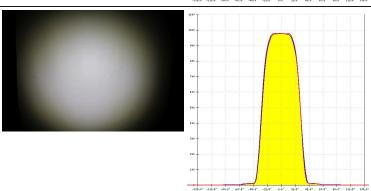
Peak intensity 1 cd/lm

LEDs/each optic 4


Light colour White

Required components:

C17532_DAISY-7X1-SHD-MET







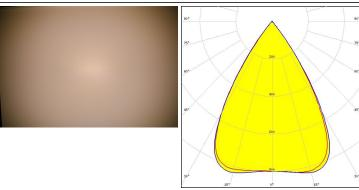




LED Opticus Daisy M L28W2

FWHM / FWTM 65.0° / 79.0°
Efficiency 86 %
Peak intensity 0.8 cd/lm
LEDs/each optic 4
Light colour White
Required components:

C17051_DAISY-7X1-SHD-MATT



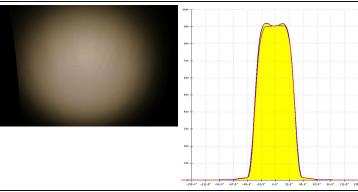
MST

Your solutions

LED LinLED 280x28mm 1100lm 8x0 2C 42V Opt G1

FWHM / FWTM 64.0° / 79.0°
Efficiency 92 %
Peak intensity 0.9 cd/lm
LEDs/each optic 4
Light colour White
Required components:

C17533_DAISY-7X1-SHD-MET-MATT



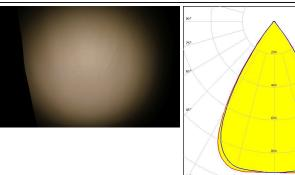
MST

Your solutions

LED LinLED 280x28mm 1100lm 8x0 2C 42V Opt G1

FWHM / FWTM 64.0° / 79.0°
Efficiency 93 %
Peak intensity 0.9 cd/lm
LEDs/each optic 4
Light colour White
Required components:

C18167_DAISY-7X1-SHD-MET



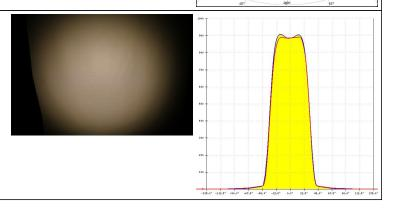
MST

Your solutions

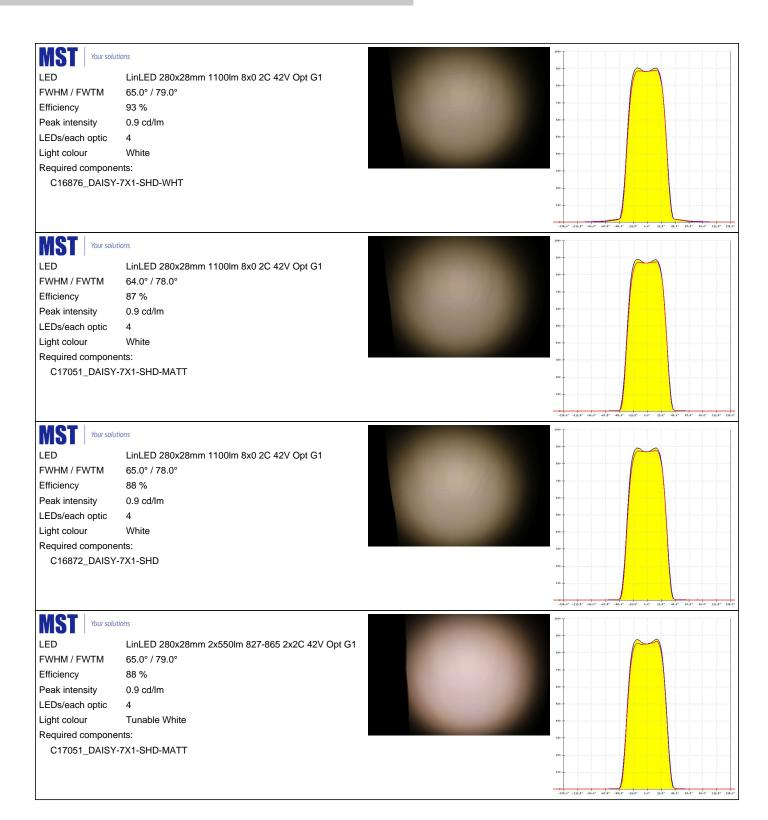
LED LinLED 280x28mm 1100lm 8x0 2C 42V Opt G1

FWHM / FWTM 65.0° / 79.0°
Efficiency 93 %
Peak intensity 0.9 cd/lm
LEDs/each optic 4
Light colour White
Required components:

C17225_DAISY-7X1-SHD-WHT-MATT









Your solution.

LED LinLED 280x28mm 2x550lm 827-865 2x2C 42V Opt G1

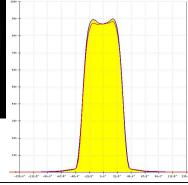
FWHM / FWTM 65.0° / 79.0° Efficiency 94 % Peak intensity 0.9 cd/lm LEDs/each optic 4

Light colour Tunable White

Required components:

C16876_DAISY-7X1-SHD-WHT





MST

Your solutions

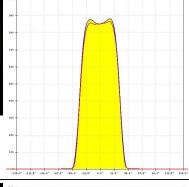
LED LinLED 280x28mm 2x550lm 827-865 2x2C 42V Opt G1

FWHM / FWTM 65.0° / 79.0° Efficiency 88 % Peak intensity 0.9 cd/lm LEDs/each optic 4

Light colour Tunable White

Required components: C16872_DAISY-7X1-SHD





MST

Your solution

LED LinLED 280x28mm 2x550lm 827-865 2x2C 42V Opt G1

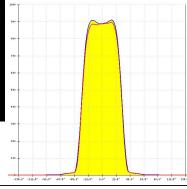
FWHM / FWTM 65.0° / 79.0° Efficiency 93 % Peak intensity 0.9 cd/lm LEDs/each optic 4

Light colour Tunable White

Required components:

C17533_DAISY-7X1-SHD-MET-MATT





M21

Your solutions

LED LinLED 280x28mm 2x550lm 827-865 2x2C 42V Opt G1

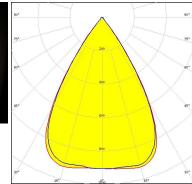
FWHM / FWTM 65.0° / 79.0°
Efficiency 93 %
Peak intensity 0.9 cd/lm
LEDs/each optic 4

Light colour Tunable White

Required components:

C18167_DAISY-7X1-SHD-MET









Your solutions

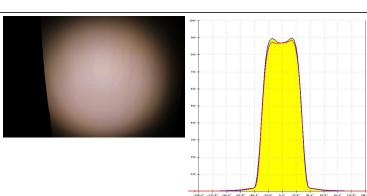
LED LinLED 280x28mm 2x550lm 827-865 2x2C 42V Opt G1

FWHM / FWTM 65.0° / 79.0° Efficiency 94 % Peak intensity 0.9 cd/lm LEDs/each optic 4

Light colour Tunable White

Required components:

C17225_DAISY-7X1-SHD-WHT-MATT



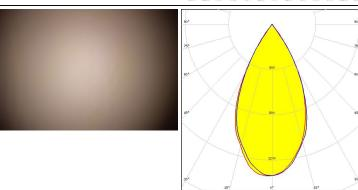
WNICHIA

LED NF2W757G-MT (Tunable White)

FWHM / FWTM 53.0° / 73.0°
Efficiency 91 %
Peak intensity 1.3 cd/lm
LEDs/each optic 1

Light colour Tunable White

Required components: C16872_DAISY-7X1-SHD



WNICHIA

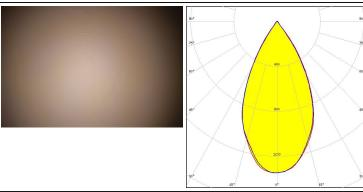
LED NF2W757G-MT (Tunable White)

FWHM / FWTM 53.0° / 74.0° Efficiency 96 % Peak intensity 1.3 cd/lm LEDs/each optic 1

Light colour Tunable White

Required components:

C16876_DAISY-7X1-SHD-WHT



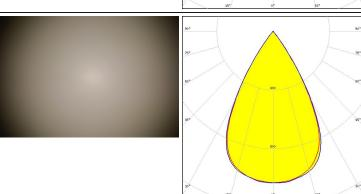
WNICHIA

LED NFSx757G
FWHM / FWTM 61.0° / 76.0°
Efficiency 89 %
Peak intensity 1 cd/lm

Peak intensity 1 cd/ LEDs/each optic 4

Light colour Tunable White

Required components: C16872_DAISY-7X1-SHD





SAMSUNGLED LM28xB Series FWHM / FWTM 56.0° / 74.0°

Efficiency 93 %
Peak intensity 1.2 cd/lm

LEDs/each optic 2 Light colour White Required components:

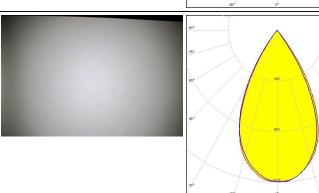
C16876_DAISY-7X1-SHD-WHT

50° 400 50° 400

SAMSUNG

LED LM28xB Series
FWHM / FWTM 56.0° / 74.0°
Efficiency 90 %
Peak intensity 1.2 cd/lm

LEDs/each optic 2
Light colour White
Required components:
C16872_DAISY-7X1-SHD

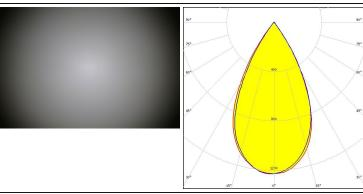


SAMSUNG

LED LM28xB Series
FWHM / FWTM 55.0° / 74.0°
Efficiency 93 %
Peak intensity 1.2 cd/lm
LEDs/each optic 2

Light colour White Required components:

C17225_DAISY-7X1-SHD-WHT-MATT

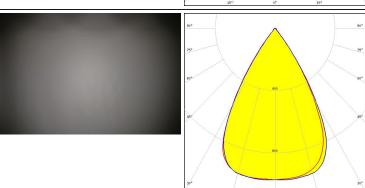


SGITGG

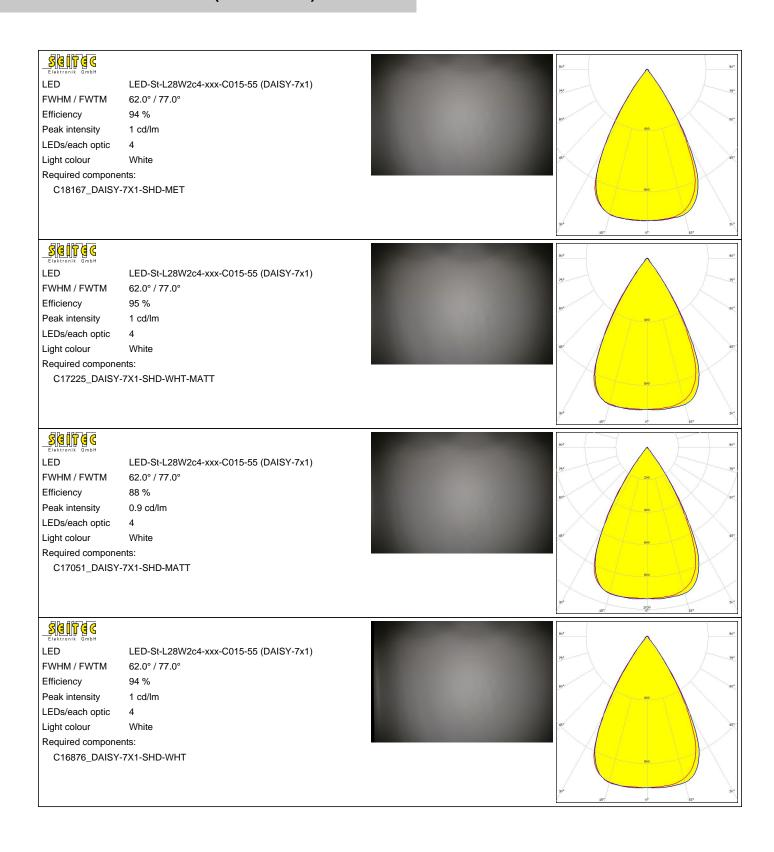
LED LED-St-L28W2c4-xxx-C015-55 (DAISY-7x1)

FWHM / FWTM 62.0° / 77.0°
Efficiency 94 %
Peak intensity 1 cd/lm
LEDs/each optic 4
Light colour White
Required components:

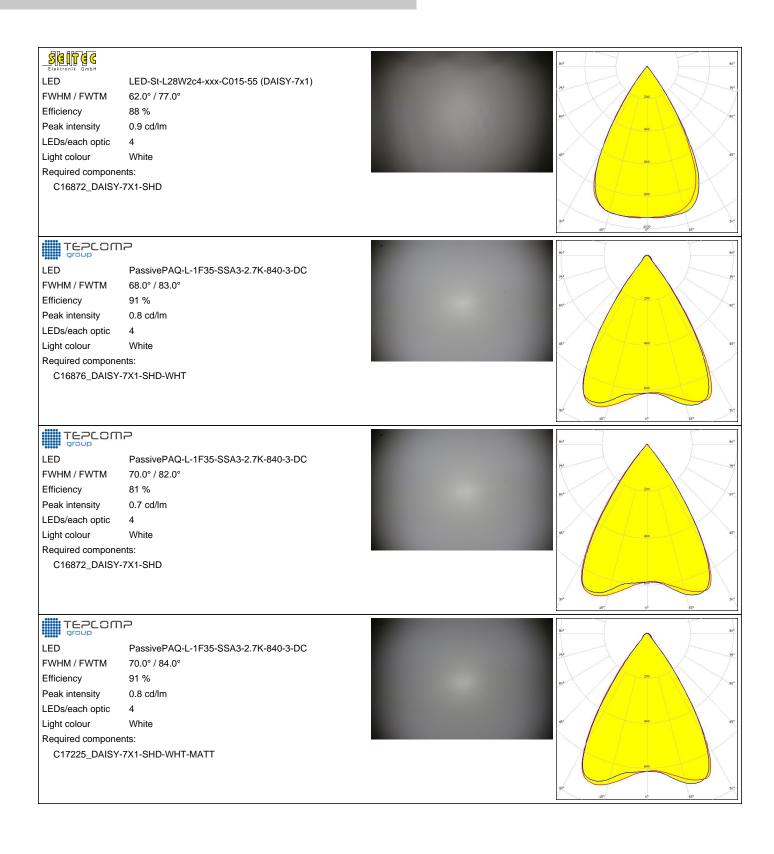
C17533_DAISY-7X1-SHD-MET-MATT



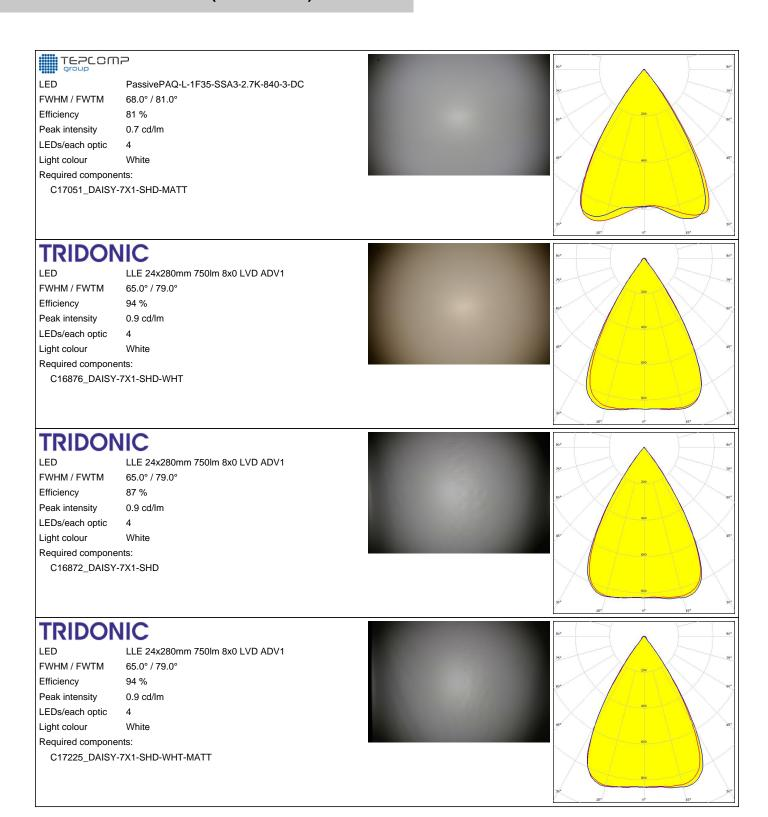












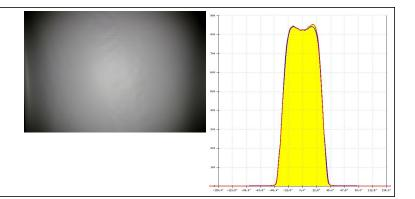




LED LLE 24x280mm 750lm 8x0 LVD ADV1

FWHM / FWTM 65.0° / 78.0°
Efficiency 87 %
Peak intensity 0.9 cd/lm
LEDs/each optic 4
Light colour White
Required components:

C17051_DAISY-7X1-SHD-MATT





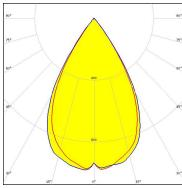
CREE \$\(\phi\) LED

LED J Series 2835 FWHM / FWTM 63.0° / 80.0°

Efficiency 88 %
Peak intensity 1 cd/lm

LEDs/each optic 4
Light colour White

Required components: C16872_DAISY-7X1-SHD

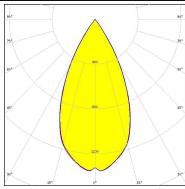


MUMILEDS

LED LUXEON 3030 HE Plus

FWHM / FWTM 52.0° / 72.0°
Efficiency 89 %
Peak intensity 1.4 cd/lm
LEDs/each optic 1
Light colour White

Light colour White Required components:
C16872_DAISY-7X1-SHD



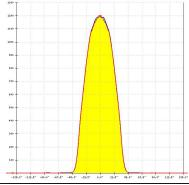
WNICHIA

LED NF2W757G-MT (Tunable White)

FWHM / FWTM 56.0° / 76.0°
Efficiency 91 %
Peak intensity 1.2 cd/lm
LEDs/each optic 2

Light colour Tunable White

Required components: C16872_DAISY-7X1-SHD



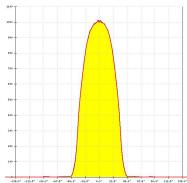
WNICHIA

LED NF2W757G-MT (Tunable White)

FWHM / FWTM 62.0° / 78.0°
Efficiency 90 %
Peak intensity 1 cd/lm
LEDs/each optic 4

Light colour Tunable White

Required components: C16872_DAISY-7X1-SHD





OSRAM

LED Duris E 2835

FWHM / FWTM 50.0° / 70.0° Efficiency 91 %

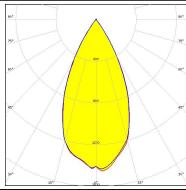
Peak intensity 1.5 cd/lm

LEDs/each optic

Light colour White

Required components:

C16872_DAISY-7X1-SHD



OSRAM

LED **Duris E 2835**

FWHM / FWTM 54.0° / 74.0°

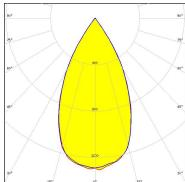
Efficiency 93 %

Peak intensity 1.3 cd/lm

LEDs/each optic 2

White Light colour Required components:

C16876_DAISY-7X1-SHD-WHT



OSRAM Opto Semiconductors

LED Duris E 2835

FWHM / FWTM 52.0° / 74.0°

Efficiency 90 %

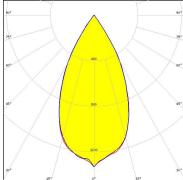
Peak intensity 1.3 cd/lm

LEDs/each optic 2

Light colour White

Required components:

C16872_DAISY-7X1-SHD



OSRAM

LED

Duris E 2835

FWHM / FWTM 50.0° / 70.0°

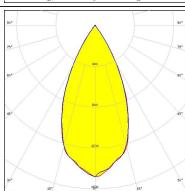
Efficiency 93 % Peak intensity

1.5 cd/lm LEDs/each optic 1

White Light colour

Required components:

C16876_DAISY-7X1-SHD-WHT





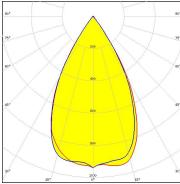
OSRAM

LED OSLON PURE 1010

FWHM / FWTM 58.0° / 74.0° Efficiency 81 % Peak intensity 0.9 cd/lm LEDs/each optic 8 Light colour White

Required components:

C17051_DAISY-7X1-SHD-MATT

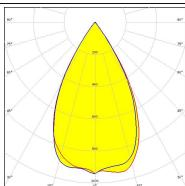


OSRAM

OSLON PURE 1010 LED

FWHM / FWTM 58.0° / 74.0° Efficiency 81 % Peak intensity 1 cd/lm LEDs/each optic 8 White Light colour

Required components: C16872_DAISY-7X1-SHD

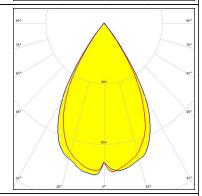


SAMSUNG

LED LM28xB Series FWHM / FWTM 61.0° / 77.0°

Efficiency 87 % Peak intensity 1 cd/lm LEDs/each optic 4 Light colour White

Required components: C16872_DAISY-7X1-SHD



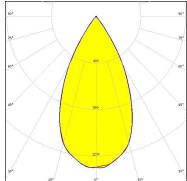
SAMSUNG

LM28xB Series FWHM / FWTM 52.0° / 74.0° Efficiency 92 %

Peak intensity 1.3 cd/lm LEDs/each optic 2 White Light colour

Required components:

C17533_DAISY-7X1-SHD-MET-MATT





SAMSUNG

LED

LM28xB Series

FWHM / FWTM

52.0° / 74.0°

Efficiency

93 %

Peak intensity

1.3 cd/lm

LEDs/each optic

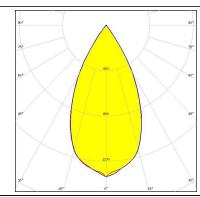
.

Light colour

2 White

Required components:

C18167_DAISY-7X1-SHD-MET



SEOUL SEMICONDUCTOR

LED

SEOUL DC 3030C

FWHM / FWTM

63.0° / 79.0°

Efficiency

89 %

Peak intensity

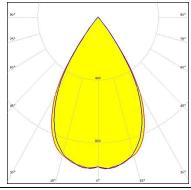
1 cd/lm

LEDs/each optic

4 White

Light colour

Required components: C16872_DAISY-7X1-SHD



SEOUL SEMICONDUCTOR

LED

SEOUL DC 3528

FWHM / FWTM

50.0° / 72.0°

Efficiency

91 %

Peak intensity

1.4 cd/lm

LEDs/each optic

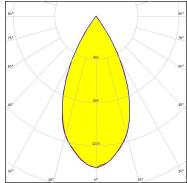
1

Light colour

White

Required components:

C16872_DAISY-7X1-SHD





GENERAL INFORMATION:

NOTE: The typical beam angle will be changed by different color, chip size and chip position tolerance. The typical total beam angle is the full angle measured where the luminous intensity is half of the peak value.

MATERIALS:

As part of our continuous research and improvement processes, and to ensure the best possible quality and availability of our products, LEDiL reserves the right to change material grades without notice.

PRODUCT DATA USER AGREEMENT AND DISCLAIMER:

The measured data in the provided downloadable LEDiL Product Datasheets and Mechanical 2D-Drawings is rounded and provided as reference for planning. LEDiL Oy's optical specifications have been verified by conducting performance testing of the products in accordance with the company's quality system. The reported data are averaged results of multiple measurements with typical variation. LEDiL Oy reserves the right to without prior notification make changes and improvements to its products.

LEDiL Oy assumes neither warranty, nor guarantee nor any other liability of any kind for the contents and correctness of the provided data. The provided data has been generated with highest diligence but the provided data may in reality not represent the complete possible variation range of all intrinsic parameters. Therefore, in certain cases a deviation from the provided data could occur.

LEDiL Oy reserves the right to undertake technical changes of its products without further notification which could lead to changes in the provided data. LEDiL Oy assumes no liability of any kind for the possible deviation from any provided data or any other damage resulting from the usage of the provided data.

The user agrees to this disclaimer and user agreement with the download or usage of the provided files.

LEDIL Oy

Joensuunkatu 13 FI-24240 SALO Finland

LEDiL Inc.

228 West Page Street Suite D Sycamore IL 60178 USA

Ledil Optics Technology (Shenzhen) Co., Ltd.

405, Block B Casic Motor Building Shenzhen 518057 P.R.CHINA

Local sales and technical support

www.ledil.com/ where_to_buy

Shipping locations

Salo, Finland Hong Kong, China

Distribution Partners

20/20

www.ledil.com/ where_to_buy